Light Commercial Systems

Reversible air source heat pump for heating & cooling













ES AW Monobloc

The AW Monobloc is a simple but powerful machine that meets heating, cooling and domestic hot water demands for commercial applications, such as apartment buildings, hotels, schools and warehouses.



The ES AW Monobloc air source heat pump is available in three models with a heating capacity range of 30 kW to 90 kW. Up to 16 units can be arranged in a cascade configuration to deliver a total capacity of up to 1440 kW, all manageable through a single controller, thus providing a flexible solution using standardized products. This makes them ideal for commercial installations. For even larger applications, multiple banks of up to sixteen heat pumps can be installed, with the option to integrate several control units for enhanced system scalability and management.

Using the latest inverter and EVI (Enhanced Vapour Injection) technology, the AW Monobloc is designed as a highly energy-efficient and stable heating solution. The inverter driven compressor automatically adjusts output according to heat demand which optimises system efficiency and the pairing of EVI technology ensures a stable heat output is maintained throughout the winter to minimise energy consumption.

- Monobloc design for easy installation
- Electronic expansion valve control for precise superheat regulation
- Modbus communication with BMS for smart buildings
- Self-adjusting EEV control

Energy efficiency	A++	
COP (A7/W35)	4.42-4.50	
SCOP	4.06-4.20	
Heating output	28.7-89.6 kW	
Max. flow temperature	60 °C	
Working range	-30 °C-55 °C	
Power supply	415 V	
Sound power level	66-75 dB(A)	

EVI powered

AW 30, 45 and 90kW units are equipped with EVI technology, enabling high energy efficiency and stable performance. With inverter and EVI technology, the series reaches A++ energy level and COP is up to 4.5.

Nano-coated outdoor evaporator unit

Large volumes of air circulate through the outdoor unit on all air source heat pumps and energy is collected from this air. When this air is cold, ice can form on heat pump condensers which can be problematic and hinder performance. The nano-coating applied to AW condensers allows condensing water to drain faster, reducing defrost times and the risk of ice build up.

R410A refrigerant

The units use a R410A refrigerant, which has been used for inverter heat pumps for several years. It has been proven to be a reliable and efficient medium for air-to-water heat pumps, as well as air conditioning systems.











Commercial heat pump system solutions

Energy Save has designed and developed the AW Monobloc series, successfully delivering over 10,000 heat pumps to the Swedish market. Building on this success, Energy Save is now collaborating with various partners to supply highly efficient heat pump system solutions to the broader European market.




ES NordFlex

- Cascade up to 16 units from one controller
- Control of four mixing circuits with different temperature zones, including DHW production
- Simultaneous Heating, cooling and DHW production
- Remote Control
- BMS compatible



Cascade AWC

- Cascade up to 16 units from one controller
- Control of two mixing circuits with different temperature zones
- Remote control
- BMS compatible

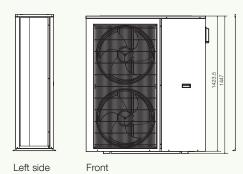


Dimensions

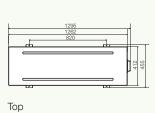
Clearences (mm)	ES AW30	ES AW45	ES AW90
Front	3000	1000	1000
Rear	300	1000	1000
Left	300*	1000	1000
Right	500*	1000	1000
Тор	1000	3000	3000

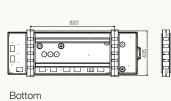
 $^{^{*}\}mbox{ln}$ modular configurations, the clearence is 1000 mm

ES AW30



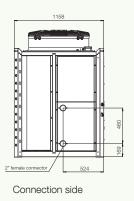


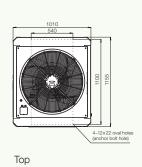


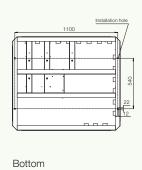


ES AW45

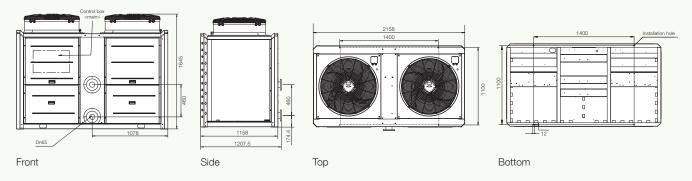








ES AW90



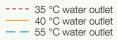
Performance data

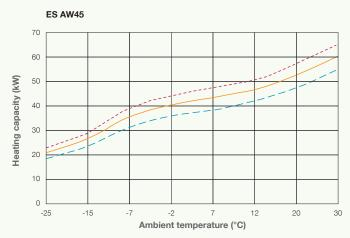
				AW 30-EVI-M	AW 45-EVI-M	AW 90-EVI-M
Min/max heating	g capacity (1)		kW	15.2–28.7	13.7–43.7	27.4-89.6
/lin/max input p	ower (1)		kW	3.5–7.5	3.3–12.1	6.7–24.3
COP min/max (1	1)		W/W	3.83-4.43	3.62-4.42	3.68-4.5
/lin/max heating	g capacity (2)		kW	12.2–29.4	13.6-43.2	28.2-89.5
/lin/max input p	ower (2)		kW	3.8-9.0	4.2-14.3	8.2–28.3
OP min/max (2	2)		W/W	3.26-3.43	2.99–3.38	3.16–3.48
SCOP - Average	e climate, low	temperature (1)	W	4.21	4.18	4.14
nergy class (1)				A++	A++	A++
COP - Average	e climate, hig	h temperature (6)	W	3.31	3.62	3.62
nergy class (6)	, 0			A++	A++	A++
/lin/max cooling			kW	15.2–26.8	17.7–32.0	36.4–66
/lin/max input p	ower (3)		kW	3.3–8.8	3.15–11.6	6.9–23.5
.E.R min/max ((3)			3.06–4.68	2.72-5.09	3.16–3.48
/lin/Max cooling)	kW	7.3–21.2	11.2–29.9	23.4-61.2
/lin/Max input p		<u>'</u>	kW	3.1–8.0	3.5–11.6	6.9–23.5
.E.R min./max.			W/W	2.33–2.84	2.6–3.3	2.6–3.4
/lin/Max ambier						
emperature in h		•	°C	-30°–55°	-30°–55°	-30°–55°
/lin/Max ambier emperature in d	_)	°C	15°–55°	15°–55°	15°–55°
lax flow tempe	rature in hea	ting mode	°C	60°	60°	60°
/lin flow temper	rature in heat	ting mode	°C	20°	20°	20°
lin flow temper			°C	7°	7°	7°
Sound power le Average clima emperature (1)	vel LwA	Outdoor	dB (A)	66	71	74
Sound power le Average clima emperature (6)		Outdoor	dB (A)	71	72	75
		Quantity	pcs	2	1	2
		Airflow	m³/h	5 250 x 2	13 500	13 500 x 2
an		Rated power	W	93 x 2	800	800 x 2
		Blade diameter	mm	552 x 2	760	760 x 2
		Water press. drop	kPa	60	80	100
late heat excha	anger	Pipe connection	inch	1 1/2" female	2" female	DN65 Flange
		Type		R410A	R410A	R410A
		Charge	kg	5.2	8	8 x 2
Refrigerant			Co ₂ /kg	2088	2088	2088
		t CO _a Equiv	23	10.9	16.7	33.4
		Manufacturer		Panasonic, twin rotary	SIAM (5)	SIAM (5)
compressor		Type		Inverter + EVI	Inverter + EVI	Inverter + EVI
ower supply -	Outdoorunit		V/Ph/			
ower supply –	Outdoor unit		Hz	400V/3N/50	400V/3N/50	400V/3N/50
use Outdoor u	nit		Α	3p/25A/C	3p/40A/C	2 x 3p/40A/C
lectrical comp	ressor heater	r	W	30	30	30 x 2
lominal water f	low		m³/h	5.2	8	16
lydraulic conne	ections		inch	1 1/2" female	2" female	DN65 Flange
low switch				Yes	Yes	Yes
let		Outdoor unit	mm	1295 x 455 x 1447	1010 x 1158 x 1645	2158 x 1158 x 1645
imensions	Indoor ur	Cascade AWS	mm	389 x 476 x 165	389 x 476 x 165	389 x 476 x 165
xDxH)	indoor ur	NordFlex	mm	400 x 400 x 200	400 x 400 x 200	400 x 400 x 200
ackaging		Outdoor unit	mm	1325 x 475 x 1580	1110 x 1260 x 1865	2180 x 1220 x 1865
dimensions	lo de eu · · ·	Cascade AWC	mm	400 x 490 x 180	400 x 490 x 180	400 x 490 x 180
. x D x H)	Indoor ur	NordFlex	mm	420 x 420 x 250	420 x 420 x 250	420 x 420 x 250
		Outdoor unit	kg	191	330	682
et weight		Cascade AWC	kg	9	9	9
Indoor uni	nit NordFlex	kg	12	12	12	
		Outdoor unit	kg	215	390	717
ackaging		Cascade AWC	kg	10	10	10
weight Indoor	Indoor ur	nit NordFlex	kg	13	13	13
			9	120314	120300	120307
		()utdoor unit				
Article		Outdoor unit Cascade AWC		120301	120301	120301

(1) Heating conditions: water inlet/outlet temperature in/out: 30°C/35°C, Ambient temperature: DB 7°C /WB 6°C (2) Heating conditions: water inlet/outlet temperature in/out: 40°C/45°C, Ambient temperature: DB 7°C /WB 6°C (3) Cooling conditions: water inlet/outlet temperature in/out: 23°C/18°C, Ambient temperature: DB 35°C /24°C (4) Cooling conditions: water inlet/outlet temperature in/out: 23°C/18°C, Ambient temperature: DB 35°C /24°C (4) Cooling conditions: water inlet/outlet temperature in/out: 23°C/18°C, Ambient temperature: DB 35°C /25°C, Ambient temperature: DB 35°C /24°C (5) A part of Mitsubishi Group (6) Heating conditions: water inlet/outlet temperature in/out: 50°C/55°C, Ambient temperature: DB 7°C /WB 6°C

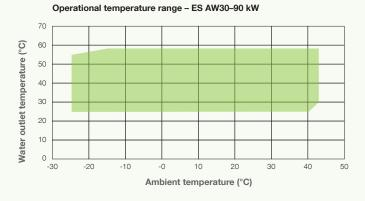
Performance graphs











Controller data

	ES NordFlex	Cascade AWC	
Possible cascade heat pump control	16 (1.4 MW)	16 (1.4 MW)	
Possibility to connect multiple controllers	Yes	No	
System configuration tool	Yes	No	
Cascade control logic	Need based on heating/cooling demand – output based on the maximum COP output of each heat pump	Based on heating/cooling demand	
Preprogramed system specific	Yes	No	
Heat demand calculations	Calculated curve or laniary curve	Laniary curve	
Additional heater support	Yes – multiple	Yes	
Additional heating sources control logic	On/Off; 0-10 V signal; Modbus communication	On/Off	
District heating connectivity	Yes	No	
Domestic hot water production	Yes	Yes	
Domestic hot water circulation control	Yes	No	
Cooling production	Yes	Yes	
Simultaneous production of Heat/DHW/Cooling	Yes all modes – Simultaneous Heating/ DHW/Cooling	Yes dual modes - Heating/DHW; Cooling/DHW	
Display	7" touch screen	7" touch screen	
Tailored system documentation	Yes – Tailored system documentation	No	
Scheduling functions	Holiday mode, Night mode, DHW Boost, Anti-legionella mode	Holiday mode, Night mode, DHW temp. mode timer, Anti-legionella mode	
Software update	Via USB or OTA	Via USB	
Settings and configurations	Installer menu & USB auto upload	Installer menu	
Internet access	Yes – with LAN cable or modem	Yes – with LAN cable	
Possible user groups (zones)	4	2	
Energy consumption meter	Yes – optional	No	
Energy production meter	Yes – optional	No	
Room sensor support	Multiple – based on demand	1	
Pressure monitoring	Yes – Support for pressure switches and pressure measurement on primary and/or secondary water circuit	No	
Input/output standard	12 Analog inputs (NTC or 0–10 V) 4 Digital inputs (230 V) 4 Digital inputs (24 V) 2 Analog outputs (0–10V) 14 Relays (2 A, 250 V)	12 Analog inputs 4 Digital inputs 2 Analog outputs 11 Relays	
Flexible function for inputs/outputs	Yes – functions dedicated to inputs/outputs by installer	No	
Additional input/output	Yes – with input/output expansion module	No	
Power supply to switching valves etc.	24V DC 40 VA included	230 V	
Power supply	230 V	230 V	
Communication	Modbus RTU/TCP	Modbus RTU/TCP	
Specific hydraulic and electric scheme included	Yes - project specific with configurator	No	
BMS compatibility	Yes	Yes	

Want to know more?

We can help you take control of your property's climate and choose the right energy solution that meets your needs and challenges. Energy Save can assist you when it comes to optimizing your building energy systems to maintain or obtain an environmental certification and of course reduce both consumption and cost. You can also contact your local supplier directly among our distribution and installation partners.

Our energy efficient solutions are suitable for:

Existing properties, new production and all kinds of temporary and mobile solutions including construction site heating and drying.

Contact us today if you would like to:

- Reduce your carbon footprint
- Reduce your energy costs
- Reduce investment costs
- improve and take control of your indoor climate
- Invest in a sustainable energy solution

About Energy Save

ES Energy Save Holding AB (publ) is an innovative Swedish energy technology company that, through costeffective and smart air/water heat pump systems, contributes to sustainable energy conversion in Europe. The company has been supplying heat pumps to the European market since 2009 and is listed on Nasdaq First North Growth Market.

Sweden, HQ

ES Energy Save Holding AB

Metallgatan 2-4 SF-441 32 Alingsås Sweden

Norway

Energy Save AS Kirkeveien 50, 1396 Hvalstad, Norway

Slovenia

Energy Save Nordic D.O.O. Ulica heroja Nandeta 37, 2000 Maribor, Slovenia

